# Low Signal Relay

- Subminiature 8.40 H x 9.90 W x 16 L mm
- Unique moving-loop armature reduces relay size, magnetic interference, and contact bounce time.
- Low nominal power consumption.
- · Bifurcated crossbar contact assures reliable switching of loads as low as 10 mVDC, 0.1 mA (reference value).
- Available in standard and ultrasonic cleaning versions.
- Highly stable magnetic circuit for latching endurance and excellent resistance to vibration and shock.
- Single or double coil winding types available.
- RoHS Compliant.

# **94)** (FCC

# **Ordering Information**

To Order: Select the part number and add the desired coil voltage rating (e.g., G5AU-234P-DC12).

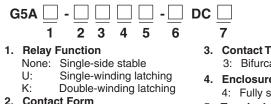
# Non-Latching

Туре	Contact form	Construction	Model
Standard	DPDT	Sealed	G5A-234P

# Latching

Туре	Contact form	Construction	Model	
			Single-winding latching	Double-winding latching
Standard	DPDT	Sealed	G5AU-234P	G5AK-234P

# Model Number Legend



- 2. Contact Form
  - DPDT 2.

- 3. Contact Type
- 3: Bifurcated crossbar Ag (Au-Alloy)
- 4. Enclosure Ratings 4: Fully sealed
- 5. Terminals
  - P: Straight PCB
  - C: Self-clinching PCB

### 6. Special Function

- None: General-purpose FCC part 68 compliance FC:
- U: For ultrasonically cleanable
- 7. Rated Coil Voltage 3, 5, 6, 9, 12, 24, 48 VDC

# **Specifications**

# Contact Data

Load	Resistive load (p.f. = 1)	Inductive load (p.f. = 0.4) (L/R = 7 ms)	
Rated load	0.50 A at 30 VAC, 1 A at 30 VDC	0.10 A at 30 VAC, 0.20 A at 30 VDC	
Contact material	Ag (Au clad)		
Carry current	1 A		
Max. operating voltage	125 VAC, 125 VDC		
Max. operating current	1 A (AC) 1 A (DC)	0.50 A (AC) 0.50 A (DC)	
Max. switching capacity	37.50 VA, 33 W 12.50 VA 11 W		
Min. permissible load (See note)	10 μA, 10 mVDC		

Note: P level:  $\lambda_{60} = 0.1 \times 10^{-6}$ /operation This value was measured at a switching frequency of 120 operations/min and the criterion of contact resistance is 100  $\Omega$ . This value may vary depending on the switching frequency and operating environment. Always double-check relay suitability under actual operating conditions.

# ■ Coil Data

### Standard Non-latching (G5A-234P)

Rated voltage (VDC)	Rated current (mA)	resistance		luctance llue) (H)	Pick-up voltage	Dropout voltage	Maximum voltage	Power consumption
		(Ω)	Armature OFF ON % of rated value		9	(mW)		
3	66.7	45	0.048	0.043	70% max	10% min.	200%	Approx. 200
5	40	125	0.13	0.12	-			
6	33.30	180	0.17	0.16				
9	22.20	405	0.43	0.40				
12	16.70	720	0.71	0.68				
24	8.30	2,880	2.76	2.70				
48	5.80	8,230	7.44	7.25			170%	Approx. 280

### Latching (G5AU-234P, G5AK-234P)

Rated voltage (VDC)	Rated current (mA)	Coil resistance (Ω)		uctance lue) (H)	Set pick-up voltage	Reset dropout voltage	Maximum voltage	Power consumption (mW)
			Armature OFF	Armature ON		% of rated value	e	
3	66.70	45	0.02	0.02	80% max.	80% min.	200%	Approx. 200
5	40	125	0.06	0.05				
6	33.30	180	0.08	0.07				
9	22.20	405	0.17	0.14				
12	16.70	720	0.29	0.24				
24	8.30	2,880	1.10	0.85				

Note: 1. The rated current and coil resistance are measured at a coil temperature of 23°C (73°F) with a tolerance of ±10%.

2. The operating characteristics are measured at a coil temperature of 23°C (73°F).

3. The maximum voltage is the highest voltage that can be imposed on the relay coil

# Characteristics

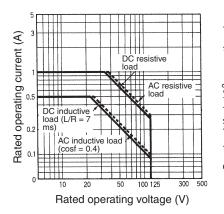
Т	уре	Non-latching	Latching		
Contact resistance (S	See note 2)	50 m $\Omega$ max.			
Operate (set) time		5 ms. max. (mean value approx 2.4 ms)	5 ms. max. (mean value approx. 2.0 ms)		
Release (reset) time		5 ms. max. (mean value approx. 1.1 ms)	5 ms. max. (mean value approx. 1.8 ms)		
Operating frequency	Mechanical	36,000 operations/hour			
(max.)	Electrical	18,000 operations/hour (under rated load)			
Insulation resistance (See note 3)		1,000 mΩ min. (at 250 VDC)			
Dielectric strength Standard		1,000 VAC, 50/60 Hz for 1 minute between coil	and contacts (See note 4)		
		1,000 VAC, 50/60 Hz for 1 minute between con	tacts of different poles (See note 4)		
		500 VAC, 50/60 Hz for 1 minute between contacts of same pole (See note 5)			
	Set and reset coils		100 VAC, 50/60 Hz for 1 minute		
Impulse Withstand Voltage (See notes 4 & 5)		1,500 V (10 x 160 $\mu$ s) between contacts of the same polarity (conforms to FCC Part 68)			
Vibration	Mechanical durability	10 to 55 Hz; 1.50 mm (0.06 in) double amplitude			
	Malfunction durability	10 to 55 Hz; 1.50 mm (0.06 in) double amplitude			
Shock	Mechanical durability	1,000 m/s² (approx. 100 G)			
	Malfunction durability	300 m/s <sup>2</sup> (approx. 30 G			
Ambient temperature		-40 to 70°C (-40 to 158°F) with no icing			
Humidity		5% to 85% RH			
Service life	Mechanical	50 million operations min. at 36,000 operations/hour	50 million operations min.		
			at 36,000 operations/hour		
	Electrical	100,000 operations min. (at 1,800 operations/hr) See "Characteristic Data"			
Weight		Approx. 3 g (0.11 oz)			

Note: 1. Data shown are of initial value.

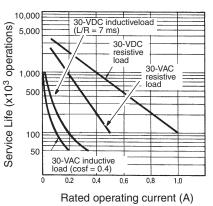
- 2. The contact resistance was measured with 10 mA at 1 VDC with a voltage drop method
- 3. The insulation resistance was measured with a 250-VDC megohmmeter applied to the same parts as those used for checking the dielectric strength (except between the set and reset coil).
- 4. Models with FC suffix: 1,200 VAC, 50/60 Hz for 1 min, impulse withstand voltage of 1,500 V (10 x 160 µs)
- 5. Models with FC suffix: 750 VAC, 50/60 Hz for 1 min, impulse withstand voltage of 1,500 V (10 x 160  $\mu$ s)

# ■ Characteristic Data

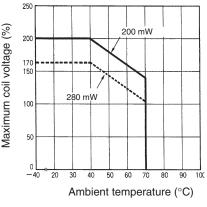
**Maximum Switching Capacity** 



### **Electrical Service Life**



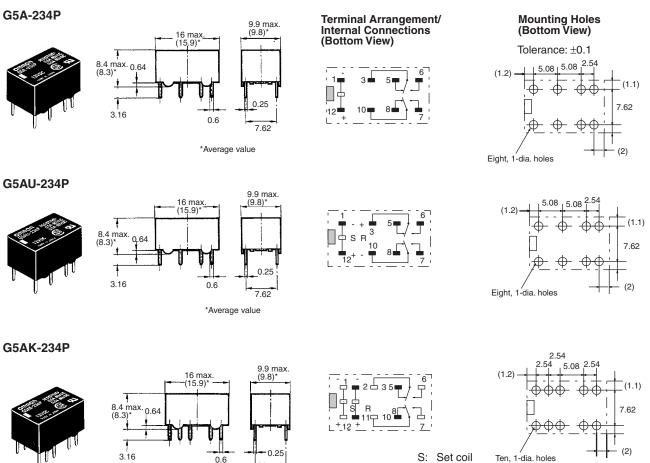
### Ambient Temperature vs. Maximum Coil Voltage



Note: The maximum coil voltage refers to the maximum value in a varying range of operating power voltage, not a continuous voltage.

# **Dimensions**

- Note: 1. All units are in millimeters unless otherwise inciated. To convert millimeters into inches, multiply by 0.03937.
- 2. Orientation marks are indicated as follows:



S: R: Set coil Reset coil

# ■ Approvals

UL Recognized (File No. E41515)/CSA Certified (File No. LR24825) - - Ambient Temp. = 40°C

7.62

\*Average value

Туре	Contact form	Coil ratings	Contact ratings
G5A-234P	DPDT	3 to 48 VDC	0.5 A, 60 VAC
G5AU-234P		3 to 24 VDC	0.5 A, 60 VDC
G5AK-234P			1 A, 30 VDC

Note: 1. The rated values approved by each of the safety standards (e.g., UL and CSA) may be different from the performance characteristics individually defined in this catalog.

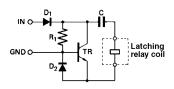
2. In the interest of product improvement, specifications are subject to change.

34

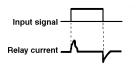
# **Hints on Correct Use**

### Single-winding type (G5AU) Example of low-power drive circuit

- The figure below shows a drive circuit (JAPAN PAT. NO. 1239293) in which the latching relay can function like a general-purpose relay from a normal input pulse for switching.
- 2. Use a charging current of capacitor C to operate the latching relay, which flows suddenly through diode D1, capacitor C, latching relay, and diode D2, and the relay contacts will be put in the locked state.



**3.** Use a discharging current of capacitor C to release the latching relay, which flows through transistor TR, capacitor C, and the latching relay.



- Note: 1. When applying the relay for practical use, make sure of the set or reset state of the relay; then determine the circuit constraints.
  - 2. Because OMRON possesses the patent of this drive circuit, contact OMRON when adopting it.

# Precautions

### Long-term Continuously ON Contacts

Using the Relay in a circuit where the Relay will be ON continuously for long periods (without switching) can lead to unstable contacts because the heat generated by the coil itself will affect the insulation, causing a film to develop on the contact surfaces. We recommend using a latching relay (magnetic-holding relay) in this kind of circuit. If a single-side stable model must be used in this kind of circuit, we recommend using a fail-safe circuit design that provides protection against contact failure or coil burnout.

### **Relay Handling**

When washing the product after soldering the Relay to a PCB, use a water-based solvent or alcohol-based solvent, and keep the solvent temperature to less than  $40^{\circ}$ C. Do not put the Relay in a cold cleaning bath immediately after soldering.

**MEMO** ٦ -F 1 \_ ٦ --F 7 Ť T Ť Ť \_ -| | 1 --| | -Т ٦ Т Τ Т Т Т Т Τ Т 1 1 1 1 - I 1 

36

### 继电器网——汇勤电子旗下网站,一站式品牌继电器服务提供商

### **Omron Electronic Components, LLC**

Terms and Conditions of Sales

1.	GENERAL
1.	<u>Definitions</u> : The words used herein are defined as follows. (a) Terms: These terms and conditions
	(b) Seller: Omron Electronic Components LLC and its subsidiaries
	<ul> <li>(c) Buyer: The buyer of Products, including any end user in section III through VI</li> <li>(d) Products: Products and/or services of Seller</li> <li>(e) Isolution which we limit for the section of the section</li></ul>
2	(e) Including: Including without limitation <u>Offer: Acceptance</u> : These Terms are deemed part of all quotations, acknowledgments,
	invoices, purchase orders and other documents, whether electronic or in writing, relating to the sale of Products by Seller. Seller hereby objects to any Terms proposed in Buyer's purchase order or other documents which are inconsistent with, or in addition to, these Terms.
3.	
0.	section III of these Terms.
Ш	SALES
	<u>Prices: Payment</u> : All prices stated are current, subject to change without notice by Seller. Buyer agrees to pay the price in effect at the time the purchase order is accepted by
	Seller. Payments for Products received are due net 30 days unless otherwise stated in the invoice. Buyer shall have no right to set off any amounts against the amount owing in
	respect of this invoice.
2.	Discounts: Cash discounts, if any, will apply only on the net amount of invoices sent to
	Buyer after deducting transportation charges, taxes and duties, and will be allowed only if (a) the invoice is paid according to Seller's payment terms and (b) Buyer has no past
	due amounts owing to Seller.
3.	Interest: Seller, at its option, may charge Buyer 1.5% interest per month or the maximum
	legal rate, whichever is less, on any balance not paid within the stated terms.
3. 4. 5.	legal rate, whichever is less, on any balance not paid within the stated terms. <u>Orders</u> : Seller will accept no order less than 200 U.S. dollars net billing.

- Seller; provided that if remittance is not made when due, Buyer will convert the amount to U.S. dollars at the then current exchange rate most favorable to Seller available during the period between the due date and the date remittance is actually made. Governmental Approvals: Buyer shall be responsible for all costs involved in obtaining 6.
- any government approvals regarding the importation or sale of the Products. 7.
- Taxes: All taxes, duties and other governmental charges (other Froducts. <u>Taxes</u>: All taxes, duties and other governmental charges (other than general real property and income taxes), including any interest or penalties thereon, imposed directly or indirectly on Seller or required to be collected directly or indirectly by Seller for the manufacture, production, sale, delivery, importation, consumption or use of the Products add beautifue during surface and aclass the read aclass. sold hereunder (including customs duties and sales, excise, use, turnover and license taxes) shall be charged to and remitted by Buyer to Seller.
- 8. Financial: If the financial position of Buyer at any time becomes unsatisfactory to Seller, Seller reserves the right to stop shipments or require satisfactory security or payment in advance. If Buyer fails to make payment or otherwise comply with these Terms or any related agreement, Seller may (without liability and in addition to other remedies) cancel any unshipped portion of Products sold hereunder and stop any Products in transit until Buyer pays all amounts, including amounts payable hereunder, whether or not then due, which are owing to it by Buyer. Buyer shall in any event remain liable for all unpaid accounts
- <u>Cancellation; Etc:</u> Orders are not subject to rescheduling or cancellation unless Buyer indemnifies Seller fully against all costs or expenses arising in connection therewith. 9
- Force Majeure: Seller shall not be liable for any delay or failure in delivery resulting from 10 causes beyond its control, including earthquakes, fires, floods, strikes or other labor disputes, shortage of labor or materials, accidents to machinery, acts of sabotage, riots, delay in or lack of transportation or the requirements of any government authority.
- 11.
- Shipping: Delivery: Unless otherwise expressly agreed in writing by Seller: (a) All sales and shipments of Products shall be FOB shipping point (unless otherwise All sales and shipments of Products shall be Poblishipping point (unives of the Products shall pass from Seller to Buyer, provided that Seller shall retain a security interest in the Products until the full purchase price is paid by Buyer; Delivery and shipping dates are estimates only; and Seller will package Products as it deems proper for protection against normal bandling and other observes apply to special conditions.
- handling and extra charges apply to special conditions. 12. <u>Claims:</u> Any claim by Buyer against Seller for shortage or damage to the Products
- occurring before delivery to the carrier or any claim related to pricing or other charges must be presented in detail in writing to Seller within 30 days of receipt of shipment.

### **III. PRECAUTIONS**

- Suitability: IT IS THE BUYER'S SOLE RESPOINSIBILITY TO ENSURE THAT ANY OMRON PRODUCT IS FIT AND SUFFICIENT FOR USE IN A MOTORIZED VEHICLE APPLICATION. BUYER SHALL BE SOLELY RESPONSIBLE FOR DETERMINING APPROPRIATENESS OF THE PARTICULAR PRODUCT WITH RESPECT TO THE BUYER'S APPLICATION INCLUDING (A) ELECTRICAL OR ELECTRONIC COMPONENTS, (B) CIRCUITS, (C) SYSTEM ASSEMBLIES, (D) END PRODUCT, (E) SYSTEM, (F) MATERIALS OR SUBSTANCES OR (G) OPERATING ENVIRONMENT. Buyer acknowledges that it along has determined that the Products will meet their Buyer acknowledges that it alone has determined that the Products will meet their requirements of the intended use in <u>all</u> cases. Buyer must know and observe all prohibitions of use applicable to the Product/s.
- Use with Attention. The followings are some examples of applications for which particular attention must be given. This is not intended to be an exhaustive list of all possible use of any Product, nor to imply that any use listed may be suitable for any Product:
  - Outdoor use, use involving potential chemical contamination or electrical (a) interference.

http://www.jdqw.top/

TEL: 400-022-7728

- (b) Use in consumer Products or any use in significant quantities.
- Energy control systems, combustion systems, railroad systems, aviation systems, medical equipment, amusement machines, vehicles, safety equipment, and
- installations subject to separate industry or government regulations.
   (d) Systems, machines, and equipment that could present a risk to life or property. <u>Prohibited Use:</u> NEVER USE THE PRODUCT FOR AN APPLICATION INVOLVING SERIOUS RISK TO LIFE OR PROPERTY WITHOUT ENSURING THAT THE SYSTEM AS A WHOLE HAS BEEN DESIGNED TO ADDRESS THE RISKS, AND THAT THE PROPUERTY PROPERTY AND NOT USE THE RISKS, AND THAT THE PROPUERTY PROPERTY AND NOT USE THE RISKS, AND THAT THE PROPUERTY PROPERTY AND NOT USE THE RISKS, AND THAT THE PROPUERTY PROPERTY AND NOT USE THE RISKS, AND THAT THE PROPUERTY PROPERTY AND NOT USE THE RISKS, AND THAT THE PROPUERTY PROPERTY AND NOT USE THE RISKS, AND THAT THE PROPUERTY PROPUERTY AND NOT USE THE RISKS, AND THAT THE PROPUERTY PROPUERTY AND NOT USE THE RISKS, AND THAT THE PROPUERTY PROPUERTY AND NOT USE THE RISKS, AND THAT THE PROPUERTY PROPUERTY AND NOT USE THE RISKS, AND THAT THE PROPUERTY PRO 3 PRODUCT IS PROPERLY RATED AND INSTALLED FOR THE INTENDED USE
- WITHIN THE OVERALL EQUIPMENT OR SYSTEM. <u>Motorized Vehicle Application:</u> USE OF ANY PRODUCT/S FOR A MOTORIZED VEHICLE APPLICATION MUST BE EXPRESSLY STATED IN THE SPECIFICATION BY SELLER.
- Programmable Products: Seller shall not be responsible for the Buyer's programming of a programmable Product. 5.

### **IV. WARRANTY AND LIMITATION**

- Warranty: Seller's exclusive warranty is that the Products will be free from defects in materials and workmanship for a period of twelve months from the date of sale by Seller or such other period expressed in writing by Seller). SELLER MAKES NO WARRANTY OR REPRESENTATION, EXPRESS OR IMPLIED, ABOUT ALL OTHER WARRANTIES, NON-INFRINGEMENT, MERCHANTABILITY OR FITNESS FOR A PARTICULAR
- PURPOSE OF THE PRODUCTS. <u>Buyer Remedy:</u> Seller's sole obligation hereunder shall be to replace (in the form originally shipped with Buyer responsible for labor charges for removal or replacement thereof) the non-complying Product or, at Seller's election, to repay or credit Buyer an 2. amount equal to the purchase price of the Product; provided that there shall be no liability for Seller or its affiliates unless Seller's analysis confirms that the Products were correctly handled, stored, installed and maintained and not subject to contamination, abuse, misuse or inappropriate modification. Return of any Products by Buyer must be
- Limitation on Liability: SELLER AND ITS AFFILIATES SHALL NOT BE LIABLE FOR SPECIAL, INDIRECT, INCIDENTAL OR CONSEQUENTIAL DAMAGES, LOSS OF 3 PROFITS OR PRODUCTION OR COMMERCIAL LOSS IN ANY WAY CONNECTED WITH THE PRODUCTS, WHETHER SUCH CLAIM IS BASED IN CONTRACT, WARRANTY, NEGLIGENCE OR STRICT LIABILITY. FURTHER, IN NO EVENT SHALL LIABILITY OF SELLER OR ITS AFFILITATES EXCEED THE INDIVIDUAL PRICE OF THE PRODUCT ON WHICH LIABILITY IS ASSERTED.
- Indemnities: Buyer shall indemnify and hold harmless Seller, its affiliates and its employees from and against all liabilities, losses, claims, costs and expenses (including attorney's fees and expenses) related to any claim, investigation, litigation or proceeding (whether or not Seller is a party) which arises or is alleged to arise from Buyer's acts or omissions under these Terms or in any way with respect to the Products.

### V. INFORMATION; ETC.

- Intellectual Property: The intellectual property embodied in the Products is the exclusive property of Seller and its affiliates and Buyer shall not attempt to duplicate it in any way without the written permission of Seller. Buyer (at its own expense) shall indemnify and hold harmless Seller and defend or settle any action brought against Seller to the extent that it is based on a claim that any Product made to Buyer specifications infringed intellectual property rights of another party.
- Intellectual property rights of another party. <u>Property: Confidentiality</u>: Notwithstanding any charges to Buyer for engineering or tooling, all engineering and tooling shall remain the exclusive property of Seller. All information and materials supplied by Seller to Buyer relating to the Products are confidential and proprietary, and Buyer shall limit distribution thereof to its trusted employees and strictly prevent disclosure to any third party. <u>Performance Data</u>: Performance data is provided as a guide in determining suitability and does not constitute a warranty. It may represent the result of Seller's test condition 2.
- 3. and does not constitute a warranty. It may represent the result of Seller's test conditions, and the users must correlate it to actual application requirements.
- Change In Specifications: Product specifications and descriptions may be changed at any time based on improvements or other reasons. It is Seller's practice to change part numbers when published ratings or features are changed, or when significant engineering changes are made. However, some specifications of the Product may be changed without any notice.
- Errors And Omissions: The information on Seller's website or in other documentation has been carefully checked and is believed to be accurate; however, no responsibility is assumed for clerical, typographical or proofreading errors or omissions. <u>Export Controls</u>: Buyer shall comply with all applicable laws, regulations and licenses regarding (a) export of the Products or information provided by Seller; (b) sale of products to forbiding and the prospective or creatizations; (c) disclosure to non-
- 6. Products to forbidden or other proscribed persons or organizations; (c) disclosure to noncitizens of regulated technology or information.

### **VI. MISCELLANEOUS**

- Waiver: No failure or delay by Seller in exercising any right and no course of dealing between Buyer and Seller shall operate as a waiver of rights by Seller. 1
- Assignment: Buyer may not assign its rights hereunder without Seller's written consent. Law: These Terms are governed by Illinois law (without regard to conflict of laws). Federal and state courts in Cook County, Illinois have exclusive jurisdiction for any 2 3. dispute hereunder.
- Amendment: These Terms constitute the entire agreement between Buyer and Seller 4 relating to the Products, and no provision may be changed or waived unless in writing signed by the parties.
- Severability: If any provision hereof is rendered ineffective or invalid, such provision shall not invalidate any other provision.

# Certain Precautions on Specifications and Use

- <u>Suitability for Use</u>. Seller shall not be responsible for conformity with any stan-dards, codes or regulations which apply to the combination of the Product in Buyer's application or use of the Product. At Buyer's request, Seller will provide applicable third party certification documents identifying ratings and limi-tations of use which apply to the Product. This information by itself is not sufficient for a complete determination of the suitability of the Product in com-Sufficient of a complete other minimum of the sufficient of the Product in com-bination with the end product, machine, system, or other application or use. Buyer shall be solely responsible for determining appropriateness of the par-ticular Product with respect to Buyer's application, product or system. Buyer shall take application responsibility in all cases but the following is a non-exhaustive list of applications for which particular attention must be given: (i). Outdoor use uses involving potential charging constantiation or electrical
  - Outdoor use, uses involving potential chemical contamination or electrical interference, or conditions or uses not described in this document.
  - (ii) Energy control systems, combustion systems, railroad systems, aviation systems, medical equipment, amusement machines, vehicles, safety equipment, and installations subject to separate industry or government regulations

  - Use in consumer products or any use in significant quantities. Systems, machines and equipment that could present a risk to life or (iv) property. Please know and observe all prohibitions of use applicable to this product

NEVER USE THE PRODUCT FOR AN APPLICATION INVOLVING SERIOUS RISK TO LIFE OR PROPERTY WITHOUT ENSURING THAT THE SYSTEM AS A WHOLE HAS BEEN DESIGNED TO ADDRESS THE RISKS, AND THAT THE OMRON PRODUCT IS PROPERLY RATED AND INSTALLED FOR THE INTENDED USE WITHIN THE OVERALL EQUIPMENT OR SYSTEM.

- <u>Programmable Products.</u> Seller shall not be responsible for the user's pro-gramming of a programmable product, or any consequence thereof. <u>Performance Data</u>. Performance data given in this publication is provided as
- 3 a guide for the user in determining suitability and does not constitute a war-ranty. It may represent the result of Seller's test conditions, and the users must correlate it to actual application requirements. Actual performance is subject to
- correlate it to actual application requirements. Actual performance is subject to Seller's Warranty and Limitations of Liability. <u>Change in Specifications</u>. Product specifications and accessories may be changed at any time based on improvements and other reasons. It is our prac-tice to change part numbers when published ratings or features are changed, or when significant construction changes are made. However, some specifica-tions of the Product may be changed without any notice. When in doubt, spe-cial part numbers may be assigned to fix or establish key specifications for your application. Please consult with your Seller representative at any time to confirm actual specifications of purchased Product. <u>Errors and Omissions</u>. The information in this publication has been carefully checked and is believed to be accurate: however, no responsibility is assumed
- 5.
- <u>Errors and Omissions</u>. The information in this publication has been carefully checked and is believed to be accurate; however, no responsibility is assumed for clerical, typographical or proofreading errors, or omissions. <u>RoHS Compliance</u>. Where indicated, our products currently comply, to the best of our knowledge as of the date of this publication, with the requirements of the European Union's Directive on the Restriction of certain Hazardous Substances ("RoHS"), although the requirements of RoHS do not take effect until July 2006. These requirements may be subject to change. Please consult our website for current information. 6.

Complete "Terms and Conditions of Sale" for product purchase and use are on Omron's website at http://www.components.omron.com - under the "About Us" tab, in the Legal Matters section.

ALL DIMENSIONS SHOWN ARE IN MILLIMETERS. To convert millimeters into inches, multiply by 0.03937. To convert grams into ounces, multiply by 0.03527.



55 E. Commerce Drive, Suite B Schaumburg, IL 60173

### OMRON ON-LINE

Global - http://www.omron.com USA - http://www.components.omron.com

## 847-882-2288

Cat. No. X301-E-1

06/09

Specifications subject to change without notice

Printed in USA